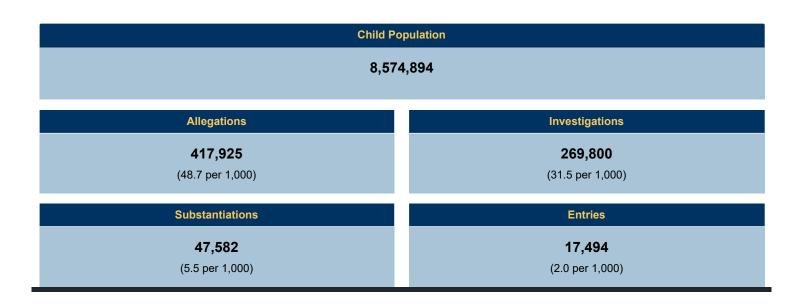
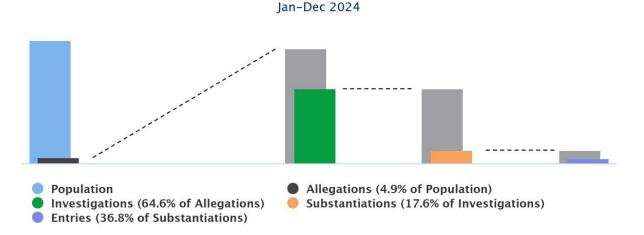


California Child Safety Indicators Dashboard

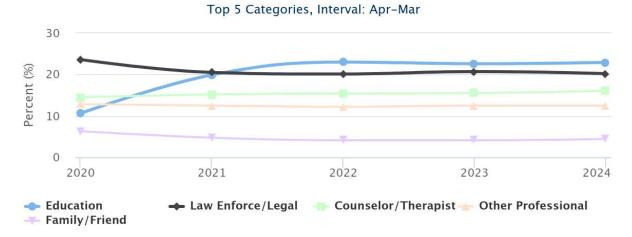


Safety Decisions

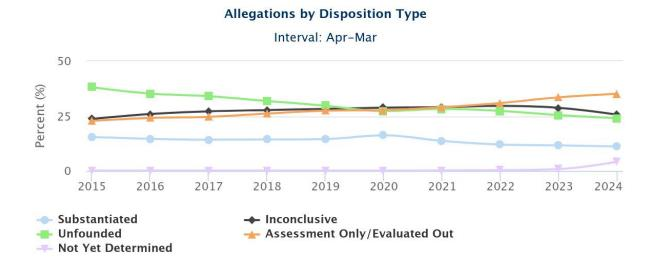


The data in this chart are from the same calendar year and provide an overview of the relative frequency of child-welfare safety decisions. Children are counted once at each level of involvement (unduplicated counts). This is not a cohort analysis. A child counted at one level of child-welfare involvement (e.g., Entries) is not necessarily counted at the preceding level (e.g., Substantiations). A child's entry to foster care in early 2024-counted in Jan-Dec 2024 Entries-might be based on a 2023 substantiation, not included in Jan-Dec 2024 Substantiations.

Allegations by Reporter Type

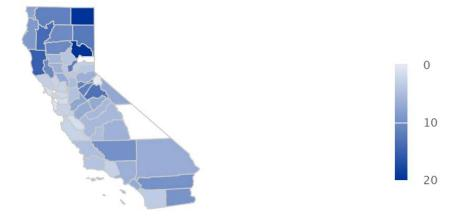


Changes in Education and Legal/Law Enforcement are highlighted. Public health restrictions associated with COVID-19 began approximately March 2020.

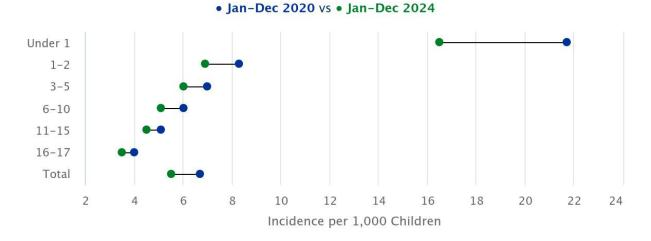


Child Maltreatment Substantiations

Incidence per 1,000 Children, Jan-Dec 2024

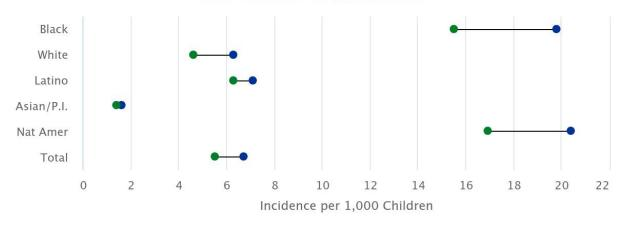


Child Maltreatment Substantiations by Age

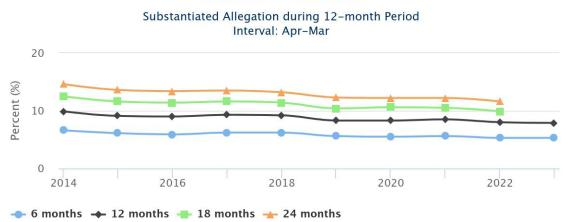


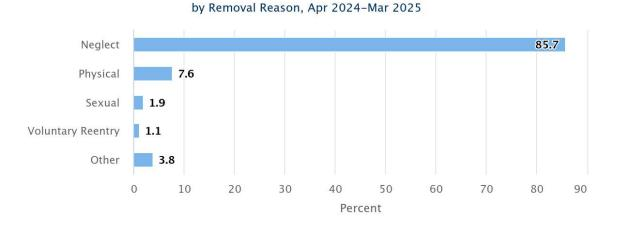


• Jan-Dec 2020 vs • Jan-Dec 2024









Entries to Foster Care

Child Maltreatment in Foster Care by Age during 12-month Period



Data Source: CWS/CMS 2025 Quarter 1 Extract.

The suggested way to cite the above data is as follows:

Webster, D., Lee, S., Dawson, W., Magruder, J., Exel, M., Cuccaro-Alamin, S., Putnam-Hornstein, E., Wiegmann, W., Saika, G., Courtney, M., Eastman, A.L., Gomez, A., Guo, S., Zhang, A., Dua, A., Berwick, H., Lu, F., Hoerl, C., Yee, H., Ensele, P., Nevin, J., & Michel, J. (2025). CCWIP reports. Retrieved Apr 01, 2025, from University of California at Berkeley California Child Welfare Indicators Project website URL: https://ccwip.berkeley.edu